

2021 #COLOROVRCOLLECTIONS

Follow the MHL!

www.medicalheritage.org

Facebook.com/medicalheritagelibrary

@medicalheritage

Flickr.com/photos/mhlimages

And of course...

archive.org/details/medicalheritagelibrary



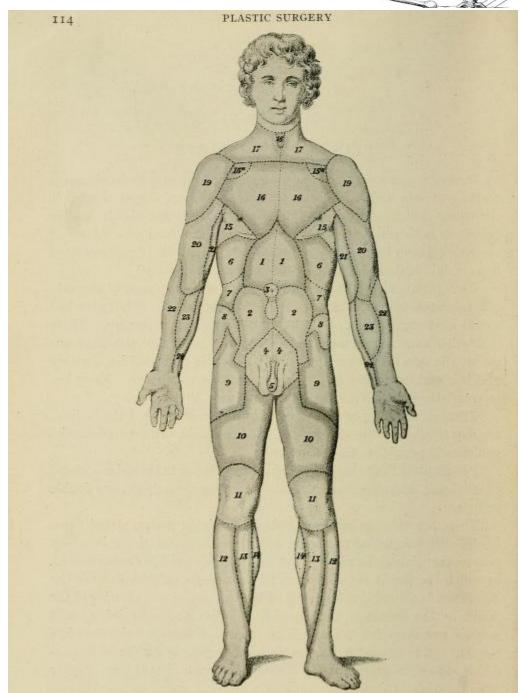
From the Medical Heritage Library and the University of Toronto


The animal kingdom: arranged after its organization; forming a natural history of animals, and
an introduction to comparative anatomy, Georges Cuvier, 1863

https://archive.org/details/animalkingdomarr00cuviuoft

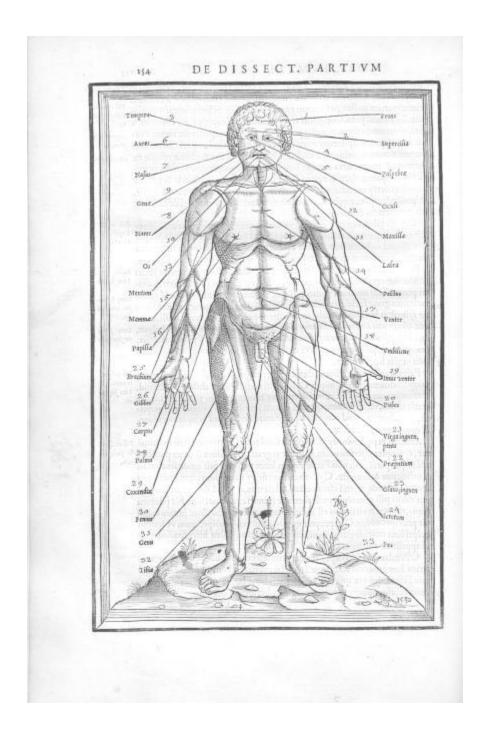






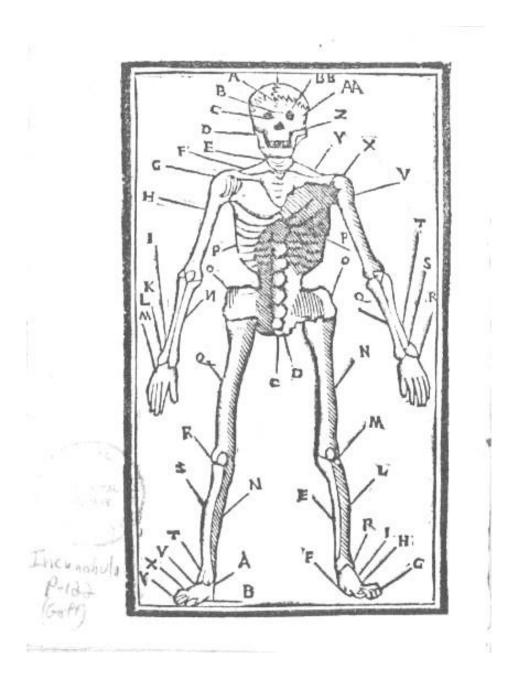






From the Medical Heritage Library and the US National Library of Medicine De dissectione partium corporis humani libri tres, Charles Estienne, 1545 https://archive.org/details/2234047R.nlm.nih.gov/page/154/mode/2up





From the Medical Heritage Library and the Yale Cushing-Whitney Medical Library Summula per alphabetum super plurimis remediis : ex ipsius Mesue libris excerptis, Jacques Desparts, circa 1500







With Especial Reference to

THE WITCHES OF NORTHAMPTONSHIRE.

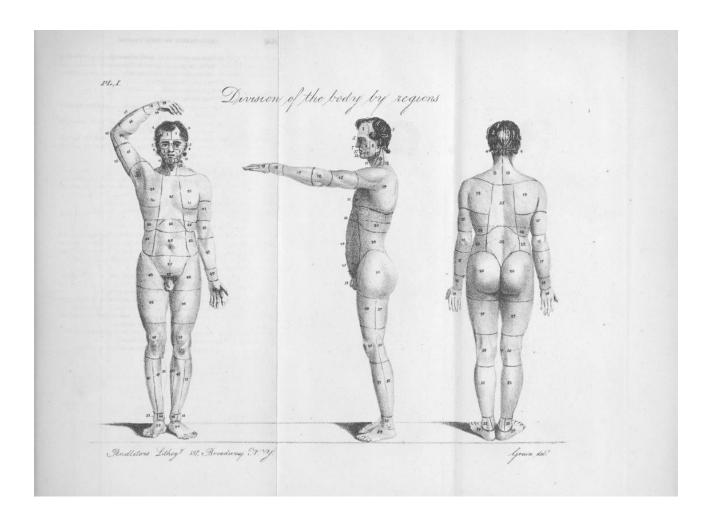
Collected in great part from Original Sources.



Northampton,
PRINTED AND PUBLISHED BY J. TAYLOR & SON.
1866.

From the Medical Heritage Library and the UK MHL





From the Medical Heritage Library and the United States National Library of Medicine A treatise on surgical anatomy: or the anatomy of regions, considered in its relations with surgery: illustrated by plates representing the principal regions of the body, Alfred Velpeau, 1830



