

The Center *for the* History of Medicine

Enabling the history of medicine and public health to inform healthcare, the health sciences, and the societies in which they are embedded

One of the world's leading resources for the study of the history of health and medicine, the Center for the History of Medicine in the Countway Library attracts a global audience of researchers to its integrated collections of rare books, journals, archives, manuscripts, artifact collections, and visual, sound, and moving image works. Our public programs, exhibits, initiatives, and content curation activities are directed to a diverse audience of health professionals, students, academic researchers, and the general public and derive strength of purpose from the Harvard Medical School, Harvard School of Dental Medicine, Harvard T. H. Chan School of Public Health, Boston Medical Library, and Longwood Medical and Academic communities.

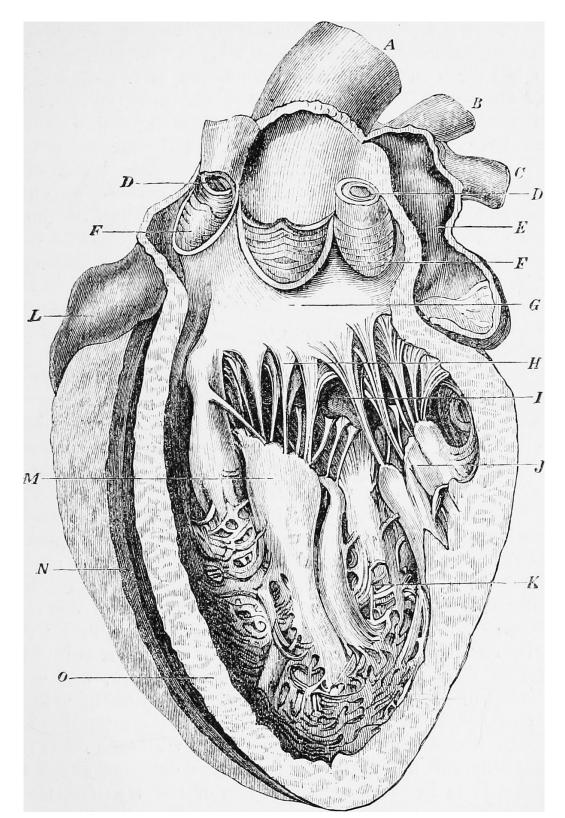
Visit our online digital collections site, <u>OnView</u> (collections.countway.harvard.edu/onview), to browsedigital exhibits, documents, photographs, museum objects, and more.

Visit our **blog** (https://countway.harvard.edu/news) to learn about collections, events, and initiatives.

Follow us on **Twitter** and **Instagram**: @HarvardHistMed.

https://countway.harvard.edu/center-history-medicine







Anatomy of the arteries of the human body: descriptive and surgical, John Hatch Power, 1881. Available via the Medical Heritage Library: https://archive.org/stream/ anatomyofarterie00powe/anatomyofarterie00powe#page/n30/mode/1up



Della tramutatione metallica sogni tre, Giovanni Battista Nazari, 1599. Available via the Medical Heritage Library: http://archive.org/details/dellatramutation00naza




A practical treatise on medical diagnosis for students and physicians, John Herr Musser, 1904. Available via the Medical Heritage Library: https://archive.org/details/ practicaltreatis1904muss2/page/n8



Hand colored woodcut print from *Hortus sanitatis* (Mainz, 23 June 1491) showing the analysis of urine. Available via OnView: https://collections.countway.harvard.edu/onview/items/show/12580.



Caroli Stephani, De nutrimentis, ad Baillyum, libri tres, 1550. Available via the Medical Heritage Library: https://archive.org/details/carolistephanide00esti



Practical electro-therapeutics and X-ray therapy, James Madison Martin, 1912. Available via the Medical Heritage Library: https://archive.org/stream/practicalelectro00mart/

The Center for the History of Medicine, Francis A. Countway Library of Medicine, a partnership of the Harvard Medical School and Boston Medical Library #ColorOurCollections @HarvardHistMed

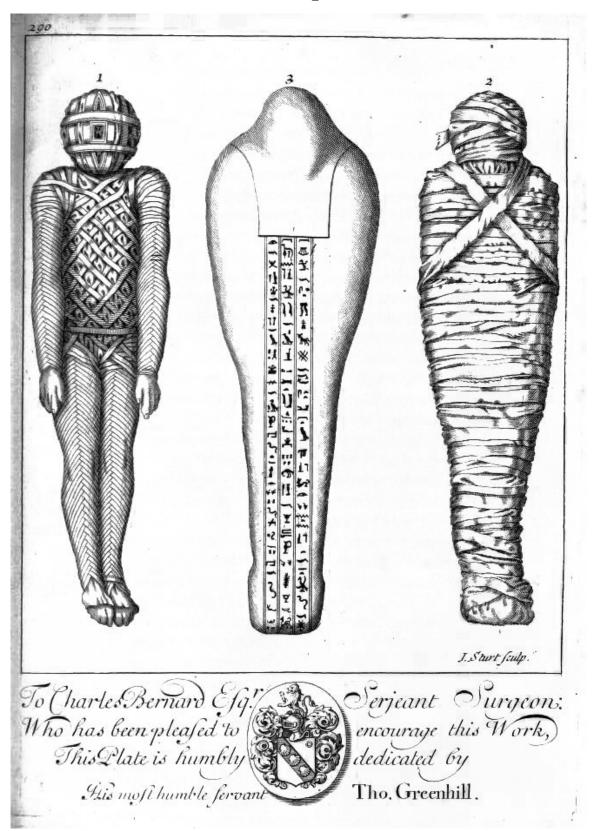


"Do Your Children Have a Healthful Day?" pamphlet, 1959, published by the National Dairy Council (Harvard School of Public Health Longitudinal Studies of Child Health and Development, 1918-2015, RG P-DT08.02). More information is available via the Center's blog: https://cms.www.countway.harvard.edu/wp/?p=12417



Illustration from Hortus sanitatis (Mainz, 1491) of a virgin and a unicorn, 23 June 1491.Available via OnView: http://collections.countway.harvard.edu/onview/items/show/12573.

The Center for the History of Medicine, Francis A. Countway Library of Medicine, a partnership of the Harvard Medical School and Boston Medical Library #ColorOurCollections @HarvardHistMed



Nekpokēdeia, or, The art of embalming., Thomas Greenhill, 1705. Available via the Medical Heritage Library: https://archive.org/details/nekpokedeiaorart00gree.